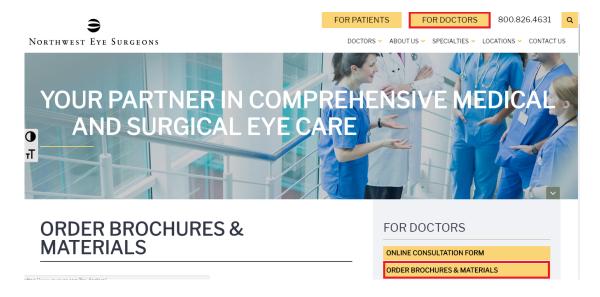
Ordering NWES/WES Brochures and Materials Online

STEP 1: Go to: nweyes.com

Under the FOR DOCTORS tab, click on "Order Brochures & Materials." You will find a link to order collateral and instructions for how to use the site.

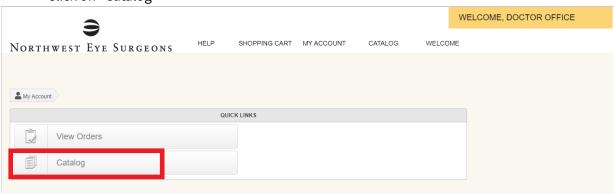


STEP 2: Enter this login ID and password to get into the NWES catalog

Login ID: **DoctorOffice**Password: **eyesurgeons**



Click on "Catalog"



The next screen defaults to NWES Bio Cards with a menu on the left.



STEP 3: Select which items you would like and add them to your cart.

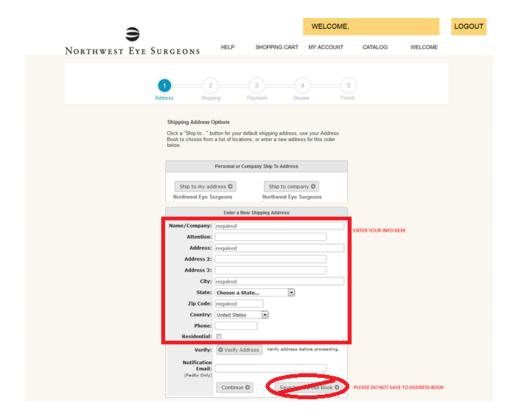
After you have selected all the items you would like, click on "Proceed to Checkout."



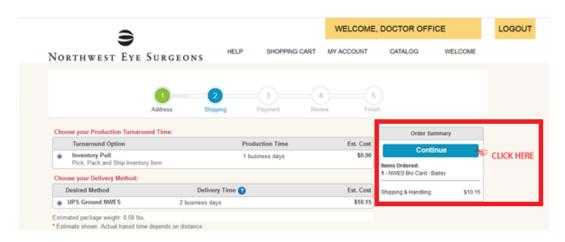


STEP 4: Shipping Address Options page

Scroll down to "Enter a New Shipping Address." Enter your information, including "Attention:" and click on "Continue." *Please do not save your address to the address book.*



On the next screen (Shipping), click on "Continue." You will NOT be charged any shipping fees.

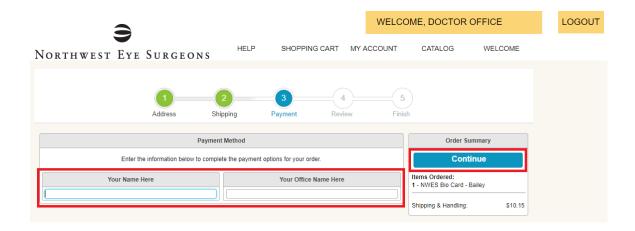




STEP 5: "Payment Method" page

Enter your name and your office name, then click "Continue."

You will NOT be charged any payment or shipping fees.



STEP 6: Review page

Review your shipping address and the item/s you ordered. If everything looks correct, click on "Place Your Order." You will NOT be charged any payment or shipping fees.

